

Hybrid Battery Warranty Years

**Toyota warranty** 150 000 km / Years







# DUAL DNA

#### **RICH SUV HERITAGE, DYNAMIC DUAL DNA**

The RAV4 Plug-in Hybrid combines our most powerful Hybrid technology yet with outstanding EV capability to power you further, cleaner. Underneath its sophisticated design, the dual energy delivered by our fourth-generation Hybrid technology and high-capacity, lithium-ion battery allows you to enjoy instant acceleration and class-leading range.





# CLEAN POWER

#### **INSTANT POWER, UNRIVALLED EFFICIENCY**

Powerful, dynamic and sure-footed, the RAV4 Plug-in Hybrid delivers a performance that's in a class of its own. Equipped with a 2.5-litre Hybrid Dynamic Force petrol engine and an intelligent all-wheel-drive system (AWD-i), it sprints from 0–100 km/h in just 6.0 seconds, thanks to its impressive traction and formidable 306 DIN hp output.

Best-in-class  $CO_2$  emissions (22 g/km) and fuel consumption (1.0 l/100 km) show the RAV4 Plug-in Hybrid has the efficiency to match its effortless performance. A new 18.1 kW lithium-ion battery means you can travel up to 75 km\* on pure EV power, while the car's 6.6 kW on-board charger provides a full battery charge in 2.5 hours.







#### Your way to true EV

Switch seamlessly from Hybrid to pure EV through the four-mode drive selector. The default EV mode allows the RAV4 Plug-in Hybrid to travel 75 km\* and up to 135 km/h on zero-emission, electric power alone. When the battery is empty, simply let the RAV4's efficient Hybrid system power you on to your destination.

#### Hybrid 2.5 l Plug-in Hybrid e-CVT

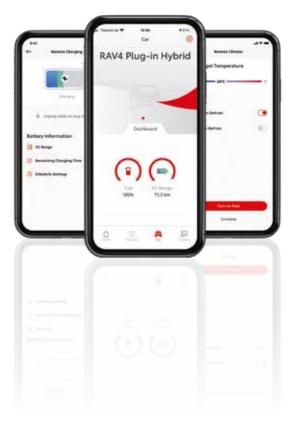
Power **306 DIN hp**Fuel consumption<sup>§</sup> **1.0 l/100 km**CO<sub>2</sub> emissions<sup>§</sup> **22 g/km**0–100 km/h **6.0 seconds**Equivalent All Electric Range\* **75 km** 

e-CVT = electronically controlled Continuously Variable Transmission

- \*Battery charge and driving conditions permitting.
- § Combined cycle.


#### Connectivity

Alongside Apple CarPlay™ and Android Auto™ to handle music, calls and more, the MyT smartphone app allows you to check battery level, schedule recharging times, defrost front & rear windows and even pre-cool or pre-heat the RAV4 Plug-in Hybrid's cabin.



#### Interior

From a Head Up Display and 9-speaker JBL Premium Audio system to wireless charging and a 230V boot power outlet, the RAV4 Plug-in Hybrid refined interior delivers uncompromising comfort and convenience.





# INNER STYLE

### REFINED AND CONNECTED, THE IDEAL SPACE TO RECHARGE

The RAV4 Plug-in Hybrid's stylish cabin provides the ideal setting for quiet, effortless performance. Sporty leather seats and a large panoramic roof guarantee that journeys in the spacious, refined interior are airy and comfortable, while a 520 l boot provides flexible loadspace with minimal battery intrusion.

For seamless access to the car's entertainment and connectivity, the intuitive dashboard boasts a 9" touchscreen with our latest multimedia system and smartphone integration. Features such as cabin preconditioning and real-time navigation are delivered by a suite of MyT Connected Services, while a wide range of advanced safety technologies helps to protect everyone, inside and out the car.



#### Safety

The RAV4 Plug-in Hybrid does even more to keep you and others around you safe. Its advanced Toyota Safety Sense technologies are now more intelligent, to help you drive with confidence and peace of mind.

- Pre-Collision System with Cyclist Detection
- Pre-Collision System with Night-time Pedestrian Detection
- Full-range Adaptive Cruise Control
- Intelligent Adaptive Cruise Control
- Lane Departure Alert with Steering Control
- Lane Trace Assist
- Automatic High Beam
- Road Sign Assist

## EXECUTIVE

#### **GRADE**

#### Main features

- 18" grey machined-face alloy wheels (5-spoke)
- LED headlamps (projector type)
- LED light guide daytime running lights
- LED rear lights
- Front fog lamps
- Privacy glass
- Power back door

- Black Alcantara® & leather seats
- Power-adjustable lumbar support on driver seat
- Power height-adjustable driver seat
- Heated front and rear seats
- Toyota Touch® 2 multimedia system (with 9" screen)
- Mobile Integration (Apple CarPlay™ and Android Auto™)
- 7" colour TFT Multi information screen
- Rear-view camera
- Wireless charger

- Smart Entry & Start System
- Electrochromatic rear-view mirror
- Remote dual-zone automatic air conditioning
- Heated steering wheel
- Windshield de-icer
- Boot 220V power outlet
- Intelligent front and rear parking sensors with automatic braking
- Blind Spot Monitor (BSM)
- Rear Cross Traffic Alert (RCTA)
- Type II ("Mennekes")





# **PREMIUM**









**Head Up Display**Keep up to date on your efficiency and other essential information, without taking your eyes off the road.

# STAND OUT IN STYLE

#### **ACCESSORIES**

Mud, track or highway, the RAV4 Plug-in Hybrid always means business. If you want to prove these tough credentials, you'll love the genuine Toyota accessories range. It has everything for an even more striking, functional and readyfor-anything RAV4 Plug-in Hybrid.



#### Chrome garnish

Add a touch of class along the lower edge of your car's boot with a premium chrome boot garnish (1). Creating an elegant and powerful low profile appearance are the chrome side sills (2) which fit beautifully contoured along the sides of your car.

Visit www.toyota.lt or go to your local Toyota retailer for details of the full accessories range.







#### 3. Cable storage bag

This stylish storage bag keeps your charging cable in good condition and prevents it from getting tangled or cluttering your luggage space.

#### 4. Charging cable

When charging on the go, use this cable (available in 5m, 7.5m or 10m lengths) to connect your RAV4 Plug-in Hybrid to a public charging station.

#### 5. 22 kW Entry Wallbox with charging cable

One of the smallest of its kind, the 22 kW Entry Wallbox features an integrated charging cable and Type 2 plug for home and semi-public applications.

#### 6. 22 kW Connected Wallbox with charging socket

Equipped with one Type 2 charging socket, the 22 kW Connected Wallbox is a smart charging solution for home and semi-public applications. Featuring LAN, WiFi and optional LTE.



#### **BODY COLOURS**



ELECTRIFYING SHADES

**BI-TONE COLOURS** 

#### **EXTERIOR COLOURS**

From Midnight Blue to Emotional Red 2, a range of striking colours is available to reflect your personality. For even more impact, pair an Attitude Black roof with selected body colours, for that arresting Bi-tone finish.

218 Attitude Black roof\*

8X8 Midnight Blue\*

<sup>3</sup>Us Emotional Red 2s

<sup>7</sup>G3<sub>Ash</sub> Grey\*

D6 Zircon Sii.

070 Pearl Whites

\* Metallic paint.

§ Premium paint.





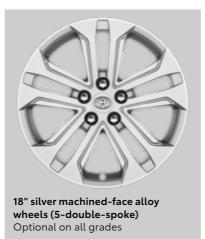
# FINISHING TOUCHES

#### **WHEELS & TRIMS**

Complete your look with a choice of head-turning 18" or 19" machined-face alloy wheels. Inside the new RAV4 Plug-in Hybrid, black trim options range from Alcantara® to genuine leather with contrasting red stitching, to add an extra touch of sportiness.



Optional on all grades











### **SPECIFICATIONS**

#### Hybrid

Hybrid

#### **ENVIRONMENTAL PERFORMANCE**

2.5 l Plug-in Hybrid e-CVT

Fuel consumption (regulation EC 2017/1153 as amended by EC 2017/1231)					
Combined (l/100 km) 1.0					
Recommended fuel grade	95 or more				
Fuel tank capacity (litres)	55				
Carbon dioxide, CO₂ (regulation EC 2017/1153 as amended by EC 2017/1231)					
Combined (g/km) 22					
Exhaust emissions (regulation EC 715/2007 complemented by EC 2018/1832AP)					
Euro class EURO 6 AP					
Carbon monoxide, CO (mg/km)	126.1				
Hydrocarbons, THC (mg/km) 13.3					
Hydrocarbons, NMHC (mg/km) 11.5					
Nitrogen Oxides, NOx (mg/km) 4.2					
Smoke particulates (mg/km) 0.1					
Sound level drive by (dB(A)) 64.0					

#### **ENGINE** 2 5 I Plug-in Hybrid e-CVT

LINGINE	2.5 ( Flug-III Hybrid e-CV I		
Engine code	A25A-FXS		
Number of cylinders 4, in line			
Valve mechanism	16-Valve DOHC, VVT-iE (Intake), VVT-i (Exhaust)		
Fuel system	Fuel injection		
Displacement (cc)	2487		

#### ΕN

NGINE	2.5 l Plug-in Hybrid e-CVT

Hvbrid

Bore x stroke (mm x mm)	87.50 x 103.48
Compression ratio	14.01:1
Maximum power output (DIN hp)	185
Maximum power output (kW/rpm)	136/6000
Maximum torque (Nm/rpm)	227/3200-3700
Total Hybrid system combined output (DIN hp)	306
Total Hybrid system combined output (kW)	225

#### Electric front and rear motor

Туре	Permanent magnet synchronous motor	
Maximum Voltage (V)	650	
Front / Rear maximum output (kW)	134/40	
Front / Rear maximum torque (Nm)	270/121	

#### Hybrid vehicle battery

Туре	Lithium-ion
Number of cells	96
Rated voltage (V)	355,2
Capacity (kWh)	18,1
On board charger (kW)	6,6

The fuel consumption and CO2 values are measured in a controlled environment on a representative production model, in accordance with the requirements of the new WLTP European Regulation EC 2017/1151 and its applicable amendments. For each individual vehicle configuration, the final fuel consumption and CO<sub>2</sub> values may be calculated based on the ordered optional equipment. The fuel consumption and CO<sub>2</sub> values of your vehicle may vary from those measured or calculated values, as driving behaviour as well as other factors (such as road conditions, traffic, vehicle condition, tyre pressure, load, number of passengers, etc.) have an influence on a car's fuel consumption and CO<sub>2</sub> emissions. For more information regarding the new WLTP test method, please visit: https://www.toyota-europe.com/world-of-toyota/feel/environment/worldwide-harmonized-light

#### PERFORMANCE

### Hybrid 2.5 l Plug-in Hybrid e-CVT

Maximum speed (km/h)	180
0-100 km/h (secs)	6.0
Electric Range – Combined WLTP (km)	75
Electric Range – City (km)	98

#### **WEIGHTS & TOWING CAPACITY**

Gross vehicle mass (kg)	2510
Kerb weight (kg)	1910-2000
Towing capacity with brakes (kg)	1500
Towing capacity without brakes (kg)	750

#### INTERIOR DIMENSIONS & LOAD VOLUME

Interior width (mm)	1515
Interior height (mm)	1210 / 1230
Luggage overall width (mm)	1355
Luggage overall height (mm)	829 / 845
Luggage compartment length (2 seats up) (mm)	1855
VDA luggage capacity, up to tonneau cover, rear seat up (litres)	520

#### **EXTERIOR DIMENSIONS**

Exterior length (mm)	4600			
Exterior width (mm)	1855			
Exterior height (mm) 1685 / 1690*				
Front tread (mm)	1610 / 1600*			
Rear tread (mm)	1640 / 1630*			
Front overhang (mm)	910			
Rear overhang (mm)	1000			
Wheelbase (mm)	2690			

#### STEERING

2.5	i	Plu	q-in	Hybr	id (	e-CV	Т

Hybrid

Turning circle – tyre (m)	11.0 / 11.4*
---------------------------	--------------

#### OFF ROAD

Min. running ground clearance (mm)	180 / 190*
Approach angle (°)	17.5
Departure angle (°)	20
Climbing angle (°)	18
Limit angle of vehicle turnover (°)	52
Ramp break-over angle (°)	16.4
Wading depth (mm)	500

#### **BRAKES**

Front	Ventilated disc 2-cylinder
Rear	Ventilated disc 1-cylinder

#### SUSPENSION

Front	MacPherson strut
Rear	Double wishbone

e-CVT = electronically controlled Continuously Variable Transmission

<sup>\*</sup> With 19" wheels.

### **EQUIPMENT**

EXTERIOR	Executive	Premium
18" alloy wheels (225/60R18)	•	_
19" alloy wheels (235/55R19)	_	•
Tyre Repair Kit	•	•
Tyre Pressure Monitoring System	•	•
Projector type Bi-LED headlights with LED light guide daytime running lights	•	•
Automatic headlights levelling	•	•
Follow-me-home headlights	•	•
Headlamp cleaners	•	•
Front fog lamps	•	•
LED rear lights	•	•
LED high-mounted stop lamp	•	•
Body-coloured, electric, heated and electrically retractable door mirrors	•	•
Puddle lamps on door mirrors	•	•
Roof rails	•	•
Rear spoiler	•	•
Privacy glass	•	•
Shark fin antenna	•	•
Dual exhaust pipes	•	•
Charging cables: Household plug type & Type II ("Mennekes")	•	•
Cable storage bag	•	•
Bi-tone body colour	_	•
Electrically opening panoramic roof	-	0

INTERIOR	Executive	Premium
Illuminated entry system	•	•
Foot lamp	•	•
Light blue ambient lighting on front cup holders	•	•
Light blue ambient lighting on open tray	•	•
Front 12V power outlet	•	•
Boot 12V power outlet	•	•
Boot 220V power outlet	•	•
Luggage room lamp	•	•
Black roof headliner	•	•
Textile floor mats	•	•
Driver and passenger sun visors with mirror and lamp	•	•
Front and rear overhead assist grips	•	•

COMFORT	Executive	Premium
Dual-zone automatic air conditioning	•	•
Remote air conditioning system	•	•
Rear air vents	•	•
Leather steering wheel	•	•
Heated steering wheel	•	•
Tilt & telescopic steering wheel	•	•
Paddle gearshifts	-	•
Smart Entry & Start System	•	•
Remote power door locking	•	•
Speed-detecting automatic door lock	•	•
Power back door	•	•
Wireless mobile phone charger	•	•
Electrochromatic rear-view mirror	•	•
Rain sensor	•	•
Dusk sensor	•	•
Intelligent front parking sensors with automatic braking	•	•
Intelligent rear parking sensors with automatic braking	•	•
Electronic parking brake	•	•
Front and rear power windows	•	•
Anti-jam protection on power windows	•	•
Auto up & down function on all power windows	•	•
Windshield de-icer	•	•
Heated windshield washer nozzles	•	•
Washer fluid level warning	•	•

SEATS	Executive	Premium
Seat trim: Alcantara & leather	•	_
Seat trim: black leather	_	•
Power height-adjustable driver seat	•	•
Power sliding driver seat	•	•
Power-sliding front passenger seat	_	•
Power-reclining driver seat	•	•
Power-reclining front passenger seat	_	•
Power lumbar support for driver seat	•	•
Seat memory function for driver seat	_	•
Heated driver & front passenger seats	•	•
Heated rear seats	•	•
Driver & front passenger air ventilated seats	_	•
Reclining rear seats	•	•
60:40 split-folding rear seats	•	•
Rear armrest	•	•

• = Standard  $\circ$  = Optional - = Not available

### **EQUIPMENT**

STORAGE	Executive	Premium
Glovebox	•	•
Console box	•	•
Armrest on console box	•	•
Front and rear cup holders	•	•
Rear passenger coat hooks (2)	•	•
Driver & passenger seatback pockets	•	•
Retractable tonneau cover	•	•

MULTIMEDIA & INFORMATION	Executive	Premium
Toyota Touch® 2 multimedia system (with 9" screen)	•	•
Toyota Touch® 2 & Go navigation system	_	•
Mobile Integration (Apple CarPlay™ and Android Auto™)	•	•
MyT Connected Services	•	•
Digital Audio Broadcast (DAB)+	•	•
6 speakers	•	_
JBL Premium Sound system with 9 speakers	_	•
USB connector (5)	•	•
Bluetooth® hands-free system	•	•
Rear-view camera (with guidance)	•	•
7" colour TFT Multi information screen on combimeter	•	•
Panoramic View Monitor	_	•
Multi-colour Head Up Display (HUD)	_	•

SAFETY	Executive	Premium
Active Safety		
Anti-lock Braking System (ABS) with Electronic Brake force Distribution (EBD) and Brake Assist (BA)	•	•
Emergency Brake-light Signal (EBS)	•	•
Vehicle Stability Control (VSC)	•	•
Hill-start Assist Control (HAC)	•	•
Trailer Sway Control (TSC)	•	•
Driver Attention Alert	•	•
Front and rear seats belt reminder	•	•
Child protection lock	•	•
Immobiliser	•	•
Toyota Safety Sense:	•	•
Pre-Collision System (PCS) with Pedestrian & Cyclist Detection		
Intelligent Adaptive Cruise Control (iACC)		
Lane Departure Alert (LDA) with Steering Control and Vehicle Sway Warning Function		
Lane Trace Assist (LTA)		
Automatic High Beam (AHB)		
Road Sign Assist (RSA)		
Blind Spot Monitor (BSM)	•	•
Rear Cross Traffic Alert (RTCA)	•	•

SAFETY	Executive	Premium
Passive Safety		
eCall emergency call system	•	•
SRS front airbags	•	•
SRS front side airbags	•	•
SRS curtain shield airbags (front and rear)	•	•
SRS driver's knee airbag	•	•
Front passenger airbag on/off-switch	•	•
Pre-tensioners and force limiters	•	•
ISOFIX seat fixing	•	•

• = Standard  $\circ$  = Optional - = Not available





# YOUR COMPLETE PEACE OF MIND WITH TOYOTA

# HYBRID SERVICE PROGRAMME

Hybrid Battery Extra Care cover<sup>§</sup> on an annual/15,000 km basis (whichever comes sooner) up to the 10th year from vehicle registration date.

### QUALITY SERVICE

Your Toyota will need a Health & Safety check at least once every 2 years/30,000 km (whichever comes sooner). An intermediate check is necessary every year or 15,000 km.

### LOW MAINTENANCE COSTS

All Toyota vehicles are designed and engineered to minimise your maintenance costs.

# COMPREHENSIVE WARRANTY

Every new Toyota comes with a 5-year/ 150,000 km vehicle warranty, which covers any defect caused by a manufacturing fault\*\*.

### ADDED SECURITY

Toyota's comprehensive security system withstands the insurance industry's rigorous 5-minute attack test.

### TOYOTA EUROCARE

Enjoy peace of mind driving with complimentary Toyota Eurocare roadside assistance in 40 European countries. Extended yearly after the car is serviced at Toyota authorized representation for up to 10 years.

### GENUINE ACCESSORIES

Toyota accessories are designed and manufactured with the same care, quality and attention to detail as Toyota vehicles. All accessories are covered by a 3-year warranty when purchased together with the vehicle.

For more information on peace of mind visit: https://www.toyota.lt/world-of-toyota/safety/toyota-safety-sense.ison

<sup>§</sup> Check with your retailer for specific Toyota Hybrid Service Programme details.

Oheck with your retailerfor specific warranty details.

\*\* Transport to the nearest authorised Toyota repairer will also be covered. In addition the 3-year/unlimited mileage paint warranty protects against defects and surface rust caused by a manufacturing fault. Every new Toyota is covered by a 12-year anti-corrosion (not valid for commercial vehicles) warranty against perforation of body panels caused by a manufacturing fault in materials or workmanship.



# UNCOMPROMISING ENERGY

To the best of our knowledge, all information in this brochure is correct at time of going to print. Details of specifications and equipment provided in this brochure are subject to local conditions and requirements and may, therefore, vary from models available in your area. Please enquire with your local retailer for details on your local specifications and equipment. • Vehicle body colours may differ slightly from the printed photographs in this brochure. • Toyota Motor Europe reserves the right to alter any details of specifications and equipment without prior notice. • © 2021 by Toyota Motor Europe NV/SA ('TME'). • No part of this publication may in any way be reproduced without the prior written approval of Toyota Motor Europe.